

## Shire of Brookton

## ORDINARY COUNCIL MEETING

## **MINUTES**

## Thursday 18 September 2014

These minutes were confirmed by Council as a true and correct record of the Ordinary Council meeting held on 18 September 2014.

Presiding Member:.....Date:.....Date:

### Disclaimer

The purpose of this Council Meeting is to discuss and, where possible, make resolutions about items appearing on the agenda.

Whilst Council has the power to resolve such items and may in fact, appear to have done so at the meeting, no person should rely on or act on the basis of such decision or on any advice or information provided by a Member or Officer, or on the content of any discussion occurring, during the course of the meeting.

Persons should be aware that the provisions of the Local Government Act 1995 (Section 5.25(e)) establish procedures for revocation or revision of a Council decision. No person should rely on the decisions made by Council until formal advice of the Council decision is received by that person.

The Shire of Brookton expressly disclaims liability for any loss or damage suffered by any person as a result or relying on or acting on the basis of any resolution of Council, or any advice or information provided by a Member or Officer, or the content of any discussion occurring, during the course of the Council Meeting.

# Shire of Brookton Ordinary Meeting of Council held 18 September 2014 Commencing at 12.30 pm.

## **TABLE OF CONTENTS**

1.09.14	DECLARATION OF OPENING / ATTENDANCE / APOLOGIES	. 3
2.09.14	ANNOUNCEMENT OF VISITORS	. 3
3.09.14	RESPONSE TO PREVIOUS PUBLIC QUESTIONS TAKEN ON NOTICE	3
4.09.14	PUBLIC QUESTION TIME	3
5.09.14	APPLICATIONS FOR LEAVE OF ABSENCE	. 3
6.09.14	PETITIONS/ DEPUTATIONS / PRESENTATION	3
7.09.14	CONFIRMATION OF MINUTES OF PREVIOUS MEETINGS	. 4
8.09.14	ANNOUNCEMENTS BY THE PRESIDING PERSON WITHOUT DISCUSSION	. 4
9.09.14	DECLARATIONS BY MEMBERS & OFFICERS	. 4
10.09.14.0	TECHNICAL & DEVELOPMENT SERVICES REPORT	. 5
10.09.14.01	HEAVY VEHICLE BYPASS BROOKTON	5
ATTACHMEN	IT 10.09.14.01A	. 7
12.09.14.0	FINANCE & ADMINISTRATION REPORT	10
12.09.14.01	LIST OF ACCOUNTS FOR PAYMENT	10
ATTACHME	NT 12.09.14.02A	16
12.09.14.04	SCHEDULE OF FEES AND CHARGES 2014/15	34
14.09.14.0	ELECTED MEMBERS MOTIONS OF WHICH PREVIOUS NOTICE HAS BEE	
15.09.14.0	NEW BUSINESS OF AN URGENT NATURE INTRODUCED BY DECISION OF THE MEETING – ELECTED MEMBERS, OFFICERS	
16.09.14.0	CONFIDENTIAL REPORT	37
16.09.14.01	TENDER 01_ 1415 - CONTRACT MANAGEMENT BROOKTON AQUAT CENTRE	IC 38
17.09.14.0	NEXT MEETING	39
18.09.14.0	CLOSURE	39

## 1.09.14 DECLARATION OF OPENING / ATTENDANCE / APOLOGIES

The Presiding Member opened the meeting at 12:36pm and welcomed Councillors, staff and members of the public.

## **Attendance**

## **Elected Members**

Cr KT Wilkinson – Shire President (Presiding Member)

Cr KL Crute - Deputy Shire President

Cr N Walker

Cr TM Eva

Cr K H Mills

Cr L Allington

## Staff

Evelyn Arnold Acting Chief Executive Officer Carina Whittington Community Services Manager

Stefan de Beer Shire Planner

Courtney Fulwood Administration Officer

## Members of the Public

## **Apologies**

Cr R T Fancote – Approved Leave of Absence

## 2.09.14 ANNOUNCEMENT OF VISITORS

Nil

## 3.09.14 RESPONSE TO PREVIOUS PUBLIC QUESTIONS TAKEN ON NOTICE

Nil

## 4.09.14 PUBLIC QUESTION TIME

Nil

## 5.09.14 APPLICATIONS FOR LEAVE OF ABSENCE

## **Council Resolution**

5.09.14.01

Moved Cr Crute Seconded Cr Eva

That Councillor Allington be granted Leave of Absence for the October 2014 Council Meeting.

CARRIED6-0

## 6.09.14 PETITIONS/ DEPUTATIONS / PRESENTATION

Nil

## 7.09.14 CONFIRMATION OF MINUTES OF PREVIOUS MEETINGS

Council Resolution 7.09.14.01

**Moved Cr Walker Seconded Cr Allington** 

That the minutes of the Ordinary Council meeting held in the Shire of Brookton Council Chambers on Thursday 21 August 2014 be confirmed as a true and correct records of proceedings.

**CARRIED6-0** 

## 8.09.14 ANNOUNCEMENTS BY THE PRESIDING PERSON WITHOUT DISCUSSION

## **Condolences**

R - Sweeney

A - Hollingworth

## 9.09.14 DECLARATIONS BY MEMBERS & OFFICERS

Members and Officers to declare Financial, Proximity or Impartiality Interests & submit forms to the Chief Executive Officer prior to the item.

## Financial, Proximity and Impartiality Interests

Item no.	Staff	Type of Interest	Nature of Interest
Nil			

## 10.09.14.0 TECHNICAL & DEVELOPMENT SERVICES REPORT

## 10.09.14.01 HEAVY VEHICLE BYPASS BROOKTON

FILE REFERENCE: ADM 0227

AUTHORS NAME Evelyn Arnold

AND POSITION: Acting Chief Executive Officer

NAME OF APPLICANT/ Mainroads Western Australia

**RESPONDENT:** 

**DATE REPORT WRITTEN:** 8 September 2014

**DISCLOSURE OF INTEREST:** The author has no financial interest in

this matter.

PREVIOUS MEETING REFERENCE: None

## SUMMARY:

The Shire of Brookton responds to the letter from Main Roads Western Australia and affirms that the proposal submitted is not in the best interests of the Shire of Brookton.

## **Background:**

Main Roads Western Australia (MRWA) has contacted the Shire of Brookton with a proposal for a potential heavy vehicle bypass at Brookton (The letter is included as **attachment 10.09.14.01a**). They are requesting a response to three questions.

#### Details:

The further information required by MRWA is as follows;

- 1. Whether Shire of Brookton supports allowing vehicles up to RAV Network 7 access to Taylor Street?
- 2. If so, whether Shire of Brookton also supports signing the Taylor Street/Brookton-Kweda Road/Yeo Road route as a Heavy Vehicle Bypass?
- 3. If the Shire supports 1. and 2. Above, does the Shire also wish to have turns by RAV Network 2 and above vehicles prohibited at the T Junction as Stumpy's Roadhouse in Brookton?

## **Statutory and Legal Considerations:**

There are no statutory implications.

## **Policy Considerations:**

There is no council policy relative to this issue.

## **Consultation:**

Consultation has been undertaken with staff.

## **Financial Implications:**

There are no financial implications relevant to this report.

## Strategic Community Plan (2013 – 2023):

There are no specific implications relevant to this report.

## Corporate Business Plan (2014 – 2018):

There are no specific implications relevant to this report.

## Officer's Comment:

It is recommended that the Council respond to this letter as outlined below;

- 1. Whether Shire of Brookton supports allowing vehicles up to RAV Network 7 access to Taylor Street? A letter (our reference ADM0167) has already been sent in August 2014 requesting this road be rated as RAV 6. The Shire of Brookton does not support the recommendation to rate this road as RAV 7.
- 2. If so, whether Shire of Brookton also supports signing the Taylor Street/Brookton-Kweda Road/Yeo Road route as a Heavy Vehicle Bypass? The Shire of Brookton does not support a heavy vehicle bypass. It is felt that this would have unwelcome economic impact on local businesses and increase the amount of traffic on local shire road network.
- 3. If the Shire supports 1. and 2. Above, does the Shire also wish to have turns by RAV Network 2 and above vehicles prohibited at the T Junction as Stumpy's Roadhouse in Brookton? It would be Council's preference to have the T Junction at Stumpy's Roadhouse upgraded to better accommodate RAV 4 category traffic. Therefore, the Shire of Brookton would not support this recommendation of a reduction in the rating to RAV 2.

## **Voting Requirements:**

Simple majority required

## Recommendation

That Council advises Main Roads Western Australia as detailed below;

- 1. A letter (our reference ADM0167) has already been sent in August 2014 requesting Taylor Street be rated as RAV 6. The Shire of Brookton does not support the recommendation to rate this street as RAV 7.
- 2. The Shire of Brookton does not support a heavy vehicle bypass. It is felt that this would have unwelcome economic impact on local businesses and increase the amount of traffic on local shire road network.
- 3. It would be Council's preference to have the T Junction at Stumpy's Roadhouse upgraded to better accommodate RAV 4 category traffic. Therefore, the Shire of

Brookton would not support this recommendation of a reduction in the rating to RAV 2.

Council Resolution 10.09.14.01 Moved Cr Crute Seconded Cr Eva

That Council advises Main Roads Western Australia as detailed below;

- 1. A letter (our reference ADM0167) has already been sent in August 2014 requesting Taylor Street be rated as RAV 6. The Shire of Brookton does not support the recommendation to rate this Street as RAV 7.
- 2. The Shire of Brookton does not support a heavy vehicle bypass. It is felt that this would have unwelcome economic impact on local businesses and increase the amount of traffic on local shire road network.
- 3. It would be Council's preference to have the T Junction at Stumpy's Roadhouse upgraded to better accommodate RAV 4 category traffic. Therefore, the Shire of Brookton would not support this recommendation of a reduction in the rating to RAV 2.

**CARRIED6-0** 

**ATTACHMENT 10.09.14.01A** 



Enquiries:

Bernie Van Niekerk on 08 98 810566

Our Ref: 04/9266-02

Your Ref: NA

Mr Kevin O'Connor Chief Executive Officer Shire of Brookton PO Box 42 BROOKTON WA 6306





ABN: 50 860 676 021

14 August 2014

Dear Kevin

## POTENTIAL HEAVY VEHICLE BYPASS AT BROOKTON.

Following completion of Grain Freight Improvement Works on Taylor St, Brookton - Kweda Rd and Yeo Rd in the Shire of Brookton, Main Roads WA has carried out an assessment of this route; providing a connection between Brookton Hwy and the Northam - Cranbrook Rd (Great Southern Hwy) on the south side of Brookton Townsite.

The newly constructed section of Brookton Hwy, between Yeo Rd and the turnoff to Beverley with Northam - Cranbrook Rd, has also been assessed and recommended for access by RAV vehicles up to Network 7.

Yeo Rd and the section of Brookton - Kweda Rd, between Yeo Rd and Taylor St, already allow access by RAV vehicles up to Network 7. Taylor St currently only allows access by RAV vehicles up to Network 4.

It is possible that 36.5m length RAV vehicles could now have a viable connection between Northam - Cranbrook Rd south of Brookton and the northern leg of Northam - Cranbrook Rd towards Beverley, as well as to Brookton Hwy further to the east. This could also enable action to address the problem of RAV vehicles using the fairly tight T Junction at Stumpy's Roadhouse in Brookton; this intersection is currently allowed to be used by RAV 2-4 vehicles but not RAV 5-7 vehicles and has been the subject of complaints.

Subject to agreement from the Shire of Brookton, Taylor St could be recommended for addition to RAV Network 7. The final decision, as to whether the road is suitable, would then rest with MRWA Heavy Vehicle Services. If found suitable, the route could be signed as a Heavy Vehicle Bypass and consideration given to prohibiting RAV 2 and above vehicles from using the intersection at Stumpy's roadhouse.

It is also understood that the Shire is keen to have Flashing Light Control installed at the rail crossing on Taylor St. If Taylor St were to be used by vehicles up to RAV Network 7, it is possible that increased traffic volumes would in turn increase the possibility of the roughly \$500,000 light installation cost being funded in the future. MRWA would have to fund the cost of installation, and ongoing maintenance costs would be split between MRWA and Brookfield Rail.

Wheatbelt Region, Narrogin Office, Mokine Road, Narrogin or PO Box 194, Narrogin Western Australia 6312
Telephone: (08) 9881 0566 Facsimile: (08) 9881 0503
Email: wheatbelt@mainroads.wa.gov.au Website: www.mainroads.wa.gov.au

## Could you please advise:

- Whether Shire of Brookton supports allowing vehicles up to RAV Network 7 access to Taylor St?
- 2. If so, whether Shire of Brookton also supports signing the Taylor St/Brookton Kweda Rd/Yeo Rd route as a Heavy Vehicle Bypass?
- 3. If the Shire supports 1. and 2. above, does the Shire also wish to have turns by RAV Network 2 and above vehicles prohibited at the T Junction at Stumpy's Roadhouse in Brookton?

If you require any further information please contact Bernie Van Niekerk at this office on 08 98 810566.

Yours sincerely

Craig Manton

REGIONAL MANAGER WHEATBELT REGION

## 12.09.14.0 FINANCE & ADMINISTRATION REPORT

## 12.09.14.01 LIST OF ACCOUNTS FOR PAYMENT

FILE REFERENCE: ADM 0323

AUTHORS NAME Corinne Kemp AND POSITION: Finance Officer

NAME OF APPLICANT/ Shire of Brookton

RESPONDENT:

**DATE REPORT WRITTEN:** 8<sup>th</sup> September 2014

**DISCLOSURE OF INTEREST:** The author has no financial interest in

this matter.

PREVIOUS MEETING REFERENCE: There is no previous meeting

reference.

## **SUMMARY:**

The List of Accounts for payment to 31<sup>st</sup> August 2014 is presented to Council for inspection.

## Background:

In accordance with *Local Government (Financial Management) Regulations 1996 Clause 13 (1)* schedules of all payments made through Council's bank accounts are presented to the Committee and to Council for inspection. Please refer to separate attachment.

## Detail:

Totals of all payments from each of Council's bank accounts are listed below and detailed within Attachment 12.09.14.01A

To 31<sup>st</sup> August 2014 *Municipal Account* 

 Direct Debits
 \$ 67,725.46

 EFT
 \$ 409,035.67

 Cheques
 \$ 341,061.26

 Trust Account
 \$ 220.00

## **Statutory and Legal Considerations:**

Local Government (Financial Management) Regulations 1996; Clause 13 – List of Accounts.

## **Policy Considerations:**

Policy No. 4.4 of the Council Policy Manual states that the Chief Executive Officer is authorised to arrange purchase of specific items in the budget, which do not require calling tenders, providing that it is within the approved budget.

## **Financial Implications:**

There are no financial implications relevant to this report.

## **Strategic Plan Implications:**

There are no Strategic Plan implications relevant to this report.

## **Voting Requirements:**

Simple majority required.

## Officer's Recommendation:

That Council note the payments authorised under delegated authority and detailed below and in the List of Accounts to 31<sup>st</sup> August 2014, per the summaries included in Attachment 12.09.14.01A in accordance with the Local Government (Financial Management) Regulations 1996:

## To 31<sup>st</sup> August 2014:

<del></del>			
Municipal Account			
Direct Debits	\$	67,725.46	
	·	•	
EFT	\$	409,035.67	
Cheques	\$	341,061.26	
Trust Account	\$	220.00	

## **Council Resolution**

12.09.14.01

**Moved Cr Crute Seconded Cr Allington** 

That Council note the payments authorised under delegated authority and detailed below and in the List of Accounts to 31<sup>st</sup> August 2014, per the summaries included in Attachment 12.09.14.01A in accordance with the Local Government (Financial Management) Regulations 1996:

## To 31<sup>st</sup> August 2014: *Municipal Account*

mamorpar / toodant	
Direct Debits	\$ 67,725.46
EFT	\$ 409,035.67
Cheques	\$ 341,061.26
Trust Account	\$ 220.00

CARRIED6-0

## **ATTACHMENT 12.09.14.01A**

## AUGUST 2014 LIST OF ACCOUNTS DUE & SUBMITTED TO COUNCIL 18TH SEPTEMBER 2014

ATTACHMENT 12.09.14.01A Chq/EFT Date Name Amount Description DEBT COLLECTION A811 FFT5881 14/08/2014 AUSTRAL MERCANTILE COLLECTIONS 93.30 EFT5882 14/08/2014 B & N EYRE BROOKTON NEWSAGENCY APERS & STATIONERY 30/06/14 TO 27/07/14 163.35 EFT5883 ARGOSHIELD UNIVERSAL E2 SIZE 14/08/2014 BOC GASES Ś 60.47 FFT5884 14/08/2014 BROOKTON PLUMBING REPAIR TOILET AT RAILWAY STATION TOILETS 137.50 BUILDING & CONSTRUCTION INDUSTRY EFT5885 14/08/2014 EVY PAYMENT JULY 2014 675.06 TRAINING FUND \$ EFT5886 14/08/2014 CARINA WHITTINGTON DIGITAL MARKETING WORKSPHOP INCLUDING TRAVEL 525.80 14/08/2014 COUNTRY COPIERS EFT5887 COPIER MONTHLY METER READING 644.47 EFT5888 14/08/2014 EL CABALLO MOTEL ACCOMODATION PWS 13/08/14 FOR WORKS 75.00 \$ ONFERENCE FFT5889 14/08/2014 GREAT SOUTHERN FUEL SUPPLIES UNLEADED PETROL PURCHASES JULY 2014 429 26 14/08/2014 GRIFFIN VALUATION ADVISORY VALUATIONS OF LAND, BUILDINGS, IMPROVEMENTS & 11,880.00 EFT5890 PLAYGROUND EQUIPMENT ASSESTS FFT5891 14/08/2014 LOCAL GOVERNMENT MANAGERS AUSTRALIA 2014-15 MEMBERSHIP CFO & CSM 912 00 EFT5892 14/08/2014 LOCAL GOVERNMENT SUPERVISORS ASSN WA WORKS & PARKS CONFERENCE 2014 - PWS 505.00 14/08/2014 WA CONTRACT RANGER SERVICES EFT5893 RANGER SERVICES 24/07/14 & 29/07/14 654.50 EFT5894 14/08/2014 WA LOCAL GOVERNMENT ASSN ADVERTISING - ALTERATION TO BROOKTON \$ 152.06 OUTBUILDING POLICY 26/06/14 FFT5895 14/08/2014 WINDSOR D & J REPLACE ROLLERS ON SECURTLY SCREEN 7 Ś 137 78 AONTGOMERY ST EFT5896 15/08/2014 MELVILLE MAZDA 2014 MAZDA CX5 MAXX SPORT 2.5L AWD - DCEO 9,941.65 EFT5897 28/08/2014 ABCO PRODUCTS CLEANING PRODUCTS 452.23 EFT5898 28/08/2014 ALLINGTON AGRI OADSIDE SPRAYING ALL SHIRE ROADS WINTER 2014 22,000.00 EFT5899 28/08/2014 AUSTRALIA POST POSTAGE JULY 2014 195.30 EFT5900 28/08/2014 BAPTISTCARE KALAKARNI RESIDENCY OPERATING & MANAGEMENT 255,686.85 EES AUGUST 2014 EFT5901 28/08/2014 BOC GASES ANNUAL CONTAINER SERVICE CHARGE FOR 01/08/14 170.02 EFT5902 28/08/2014 BROOKTON COMMUNITY RESOURCE CENTRE QUARTERLY LIBRARY CONTRIBUTIONS JULY 2014 TO 6.875.00 SEPTEMBER 2014 CATERING FOR COUNCIL MEETING 24/07/14 & BUDGET EFT5903 28/08/2014 BROOKTON DELI 757.00 MEETING 31/07/14 28/08/2014 BROOKTON PLUMBING REPAIR TOILET AT RAILWAY STATION & GAS BURNER 227.70 EFT5904 JNIT 2 / 4 MATTHEWS ST EFT5905 28/08/2014 BROOKTON ROADHOUSE UNLEADED PETROL 16.65 28/08/2014 CHILD SUPPORT AGENCY EMPLOYER EFT5906 PAYROLL DEDUCTIONS 252.28 SERVICES EFT5907 28/08/2014 CONTRACT AQUATIC SERVICES POOL START UP CHEMICALS & OFF SEASON \$ 3,454.00 //AINTENANCE EFT5908 28/08/2014 COOTE MOTORS SERVICE & REPAIR FIRETENDERS F9 & F4 2.966.00 28/08/2014 COURIER AUSTRALIA EFT5909 60.95 EFT5910 28/08/2014 DAVID WILLS AND ASSOCIATES SEWER ASSET MANAGEMENT PLAN UPDATE 6,374.50 EFT5911 28/08/2014 FLICK WASHROOM SERVICES SANITARY BIN SERVICE AUGUST 2014 TO JANUARY Ś 2,169.20 2015 HARDWARF EFT5912 28/08/2014 GILL RURAL TRADERS 4.377.64 FFT5913 28/08/2014 GO GO ON-HOLD ON HOLD MESSAGE SERVICE 01/07/14 TO 30/06/15 828.00 EFT5914 28/08/2014 GREAT SOUTHERN WASTE DISPOSAL BROOKTON TIP SITE, RUBBISH BIN COLLECTION & BULK 13.074.20 RECYLCE PICK UP 24/06/14 TO 29/07/14 EFT5915 28/08/2014 H RUSHTON & CO ERVICE & REPAIR PG5, M8, PPV1, G6 & R8 3,870.95 28/08/2014 HITACHI CONSTRUCTION MACHINERY STRAP FOR G5 EFT5916 256.43 EFT5917 28/08/2014 JOEL PAIN REIMBURSEMENT LEARNERS PERMIT 162.50 EFT5918 28/08/2014 LANDGATE (DOLA) RURAL UV INTERIM VALUATION R2014/7, GRV 139.35 G2014/7 & G2014/4 EFT5919 28/08/2014 LGIS INSURANCE REIMBURSEMENT FOR BROOKTON BUSHFIRE CLAIM 2,887.08 EFT5920 28/08/2014 LHAAC ANALYTICAL SERVICES 2013/2014 495.95 MICHAEL JOHN SWEENEY EFT5921 28/08/2014 REIMBURSEMENT OF PRE EMPLOYMENT POLICE 62.40 CLEARANCE EFT5922 CONOMIC PROFILE COPYING 97.90 28/08/2014 MINUTEMAN PRESS EFT5923 28/08/2014 OFFICEWORKS BUSINESS DIRECT STATIONERY 37.94 EFT5924 28/08/2014 OIL TECH FUEL 9880 LITRES OF DIESEL 14.308.81 SERVICE FEE CHLORINE CYLINDER - SWIMMING POOL EFT5925 28/08/2014 ORICA AUSTRALIA P/L 84.57 1/07/14 TO 31/07/14 22.00 FFT5926 28/08/2014 QUALITY TRANSPORT FRIEGHT EFT5927 28/08/2014 RADIOWEST BROADCASTERS CEO INTERVIEW 31/07/14 55.00 28/08/2014 STUMPY'S GATEWAY ROADHOUSE DIESEL & UNLEADED PETROL EFT5928 695.89 28/08/2014 TASSIE'S PLUMBING REPAIR TOILETS AT CARAVAN PARK, PUBLIC TOILETS & 611.16 FFT5929 OWN HAL EFT5930 SUPPLY SAND 64 CUBIC METRES 28/08/2014 TIANCO TRANSPORT 140.80 Ś EFT5931 28/08/2014 TIMBERDEN PLANT HIRE CULVERT CLEANING 29/07/14 2,750.00 EFT5932 28/08/2014 TOTALLY CONFIDENTIAL RECORDS RCHIVE BOX STORAGE 01/07/14 TO 31/07/14 84.93 EFT5933 28/08/2014 WA CONTRACT RANGER SERVICES RANGER SERVICES 07/08/14 & 13/08/14 584 65 28/08/2014 WA LOCAL GOVERNMENT ASSN ANNUAL SUBSCRIPTIONS FOR THE PERIOD 1/07/14 TO EFT5934 25,161.91 30/06/15 EFT5935 28/08/2014 WA LOCAL GOVERNMENT SUPER PLAN SUPERANNUATION CONTRIBUTIONS 9 600 73

Shire of Brookton, Agenda Ordinary Meeting of Council, 18 September 2014

409,035.67

Chq/EFT	Date	Name	Description	Α	mount
17056	27/08/2014	GEOFFREY CHARLES MATTHEWS	REFUND - OVERPAYMENT OF DOG REGISTRATION FEE	\$	90.00
17334	14/08/2014	BROOKTON SUPERMARKET	GAS BOTTLE, TEA COFFEE, BATTERIES & REFRESHMENTS	\$	335.88
17335	14/08/2014	BUILDING COMMISSION	BUILDING SERVICES LEVY PAYMENT JULY 2014	\$	373.49
17336	14/08/2014	JASON SIGNMAKERS	SIGNS FOR CARAVAN PARK	\$	88.00
17337	14/08/2014	MAIN ROADS WESTERN AUSTRALIA	BRIDGE WORK - BRIDGE 4878A AVON RIVER BROOKTON KWEDA ROAD	\$	315,921.46
17338	14/08/2014	PICTURES FOR PLEASURE	FRAMING OF COUNCILOR PHOTO	\$	75.00
17339	14/08/2014	SHIRE OF BROOKTON	CREDIT CARD PURCHASES JULY 2014	\$	814.90
17341	21/08/2014	DEPARTMENT OF TRANSPORT	CHANGE OF PLATES ON 2014 MAZDA & 2014 HYUNDAI SANTA FE	\$	33.20
17342	28/08/2014	AUSTRALIANSUPER PTY LTD	SUPERANNUATION CONTRIBUTIONS	\$	342.74
17343	28/08/2014	BENDIGO SUPERANNUATION PLAN	SUPERANNUATION CONTRIBUTIONS	\$	585.82
17344	28/08/2014	BROOKTON DISTRICT HIGH SCHOOL	2014/15 ANNUAL BUDGETED DONATION	\$	2,500.00
17345	28/08/2014	BT SUPER FOR LIFE	SUPERANNUATION CONTRIBUTIONS	\$	459.96
17346	28/08/2014	CASH - SHIRE OF BROOKTON	REIBURSEMENT OF PETTY CASH AUSGUST 2014	\$	170.20
17347	28/08/2014	MLC NOMINEES PTY LIMITED	SUPERANNUATION CONTRIBUTIONS	\$	912.15
17348	28/08/2014	PACIFIC BRANDS WORKWEAR	UNIFORM C MCCALLUM	\$	44.00
17349	28/08/2014	RYDGES PERTH	ACCOMODATION & PARKING LOCAL GOVERNMENT WEEK 2014	\$	10,321.50
17350	28/08/2014	SHIRE OF BROOKTON	PAYROLL DEDUCTIONS	\$	854.77
17351	28/08/2014	SHIRE OF BROOKTON	PAYROLL DEDUCTIONS	\$	64.78
17352	28/08/2014	SHIRE OF BROOKTON	PAYROLL DEDUCTIONS	\$	705.19
17353	28/08/2014	SHIRE OF BROOKTON - TRUST ACCOUNT	PAYROLL DEDUCTIONS	\$	400.00
17354	28/08/2014	SHIRE OF BROOKTON SOCIAL CLUB	PAYROLL DEDUCTIONS	\$	135.00
17355	28/08/2014	SHIRE OF WILLIAMS	2014 CENTRAL COUNTRY ZONE GOLF DAY	\$	120.00
17356	28/08/2014	STAR TRACK EXPRESS	FREIGHT	\$	68.23
17357	28/08/2014	SYNERGY	STREETLIGHT ELECTRICITY 25/06/14 TO 24/07/14	\$	3,434.15
17358	28/08/2014	TELSTRA CORPORATION	MOBILE PHONE, IPAD, SWIMMING POOL, DEPOT, ADMINISTRATION, DCEO RESIDENCE ACCOUNTS 04/07/14 TO 01/08/14	\$	1,673.97
17359	28/08/2014	TRELOAR ROSES	GALLIPOLLI CENTENARY ROSES	\$	54.60
17360	28/08/2014		SUPERANNUATION CONTRIBUTIONS	\$	376.04
17361		WATER CORPORATION OF WA	WATER USAGE CHARGES PAVILION & CARAVAN PARK	\$	106.23
			18/06/14 TO 23/07/14		
			TOTAL CHEQUES	\$	341,061.26
			TOTAL MUNICIPAL	\$	750,096.93

Chq/EFT	Date	Name	Description		nt
914	20/08/2014	BI-TONE WESTCOAST CARAVAN CLUB INC	BOND REFUND FOR HIRE OF WB EVA PAVILION 04-	\$	110.00
			06/07/14		
915	20/08/2014	MARJORIE BENNELL BROMFIELD	BOND REFUND FOR HIRE OF MEMORIAL HALL	\$	110.00
			15/08/14		
			TOTAL TRUST	\$	220.00

DIRECT DEBITS FOR JULY 2014				
SALARIES & WAGES	\$	67,572.68		
MERCHANT FEES	\$	152.78		
TOTAL	\$	67,725.46		

			CREDIT CARD	BROOKTON PURCHASES mber: 96286
DATE	DESCRIPTION		AN	MOUNT
6/07/14	WESTNET - 8 MARSH AVE		\$	59.95
	WESTNET - DEPOT		\$	49.95
	WESTNET - ADMIN OFFICE		\$	109.95
15/07/14	KALAMUNDA TOYOTA		\$	480.20
26/07/14	RURAL HEALTH WEST		\$	100.00
29/07/14	APPLE ITUNES STORE		\$	6.49
29/06/14	CARD FEE & CHARGES		\$	8.36
		TOTAL	\$	814.90

## 12.09.14.02 FINANCIAL STATEMENTS – STATEMENTS OF FINANCIAL ACTIVITY FOR THE PERIOD ENDED 31 AUGUST 2014

FILE REFERENCE: ADM 0323

AUTHORS NAME Evelyn Arnold

**AND POSITION:** Deputy Chief Executive Officer

NAME OF APPLICANT/

**RESPONDENT:** Shire of Brookton

**DATE REPORT WRITTEN:** 9 September 2014

**DISCLOSURE OF INTEREST:** The author has no financial interest in

this matter.

PREVIOUS MEETING REFERENCE: There is no previous meeting

reference.

## **SUMMARY:**

The Statement of Financial Activity for the periods ended 31 August 2014 is presented to council.

## **Background:**

In accordance with regulation 34 of the Local Government (Financial Management) Regulations 1996, the Shire is to prepare a monthly Statement of Financial Activity for approval by Council.

## Detail:

Councillors have been provided with completed Statement of Financial Activity for the period ended 31 August 2014.

The comments on any significant budget variances are provided within Note 9 of the financial statements.

## **Statutory and Legal Considerations:**

Section 6.4 of the Local Government Act 1995.

Regulation 34 of the Local Government (Financial Management) Regulations 1996.

## **Policy Considerations:**

There is no Council Policy relative to this issue.

### Consultation:

There has been no consultation in this matter.

## **Financial Implications:**

There are no financial implications relevant to this report.

## Strategic Community Plan (2013 - 2023)

No reference

## **Corporate Business Plan (2013-2017)**

No reference

## **Voting Requirements:**

Simple majority Required

## Officer's Recommendation:

That Council receive the Statement of Financial Activity for the period ended 31 August 2014.

Council Resolution 12.09.14.02

**Moved Cr Mills Seconded Cr Allington** 

That Council receive the Statement of Financial Activity for the period ended 31 August 2014.

**CARRIED6-0** 

**ATTACHMENT 12.09.14.02A** 

# Shire of Brookton MONTHLY FINANCIAL REPORT

## For the Period Ended 31 August 2014

## **TABLE OF CONTENTS**

Statement of Financial Activity by Function & Activity

Statement of Financial Activity by Nature & Type

- Note 1 Graphical Representation of Statement of Financial Activity
- Note 2 Net Current Funding Position
- Note 3 Budget Amendments
- Note 4 Receivables
- Note 5 Cash Backed Reserves
- Note 6 Capital Disposals and Acquisitions
- Note 7 Information on Borrowings
- Note 8 Cash and Investments
- Note 9 Major Variances
- Note 10 Trust Fund
- Note 11 Kalkarni Financial Report

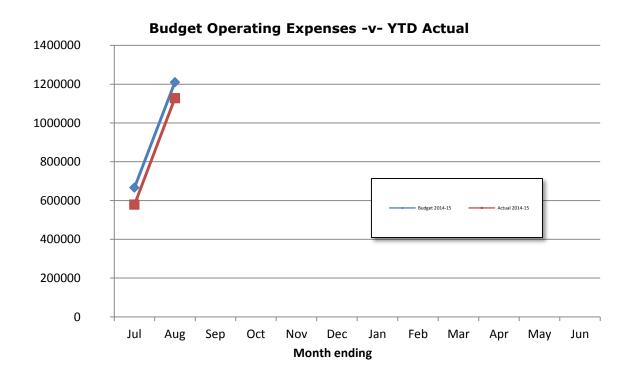
# Shire of Brookton STATEMENT OF FINANCIAL ACTIVITY (Statutory Reporting Program) For the Period Ended 31 August 2014

		Adopted Annual Budget	YTD Budget (a)	YTD Actual (b)	Var. \$ (b)-(a)	Var. % (b)-(a)/(b)	Var.
	Note	Buuget	(a)	(0)	(b)-(a) 9	9	Vai.
Operating Revenues		\$	\$	\$	\$	%	
Governance		31,298	4,544	10,592	6,048	133.10%	
General Purpose Funding		1,085,676	22,457	234,538	212,081	944.39%	<b>A</b>
Law, Order and Public Safety		31,863	1,314	1,135	(179)	(13.62%)	
Health		2,807	466	751	285	61.05%	
Education and Welfare		4,120,375	686,720	651,264	(35,456)	(5.16%)	▼
Housing		707,875	638,029	638,347	318	0.05%	
Community Amenities		364,020	293,297	297,092	3,795	1.29%	
Recreation and Culture		161,994	6,450	4,414	(2,036)	(31.56%)	
Transport		501,221	67,242	65,587	(1,655)	(2.46%)	
Economic Services		56,604	9,428	10,000	572	6.07%	l _ l
Other Property and Services		137,917	22,982	6,183	(16,799)	(73.10%)	▼
Total (Excluding Rates)		7,201,650	1,752,929	1,919,903	166,974	9.53%	
Operating Expense		(600,640)	(100.217)	(110.456)	(2.220)	2.070/	
Governance		(608,649)	(108,217)	(110,456)	(2,239)	2.07%	
General Purpose Funding Law, Order and Public Safety		(205,086)	(23,186)	(21,650)	1,536	(6.62%)	
Health		(251,337)	(41,864)	(27,544) (3,111)	14,320	(34.21%) 18.94%	<b>A</b>
Education and Welfare		(54,746) (4,058,549)	(2,616) (679,392)	(616,658)	(495) 62,734	(9.23%)	
Housing		(153,732)	(27,185)	(14,986)	12,199	(44.87%)	
Community Amenities		(487,107)	(54,680)	(58,382)	(3,702)	6.77%	_
Recreation and Culture		(729,367)	(57,171)	(77,878)	(20,707)	36.22%	
Transport		(1,205,679)	(199,070)	(152,991)	46,079	(23.15%)	
Economic Services		(143,936)	(10,853)	(14,783)	(3,930)	36.21%	
Other Property and Services		(66,775)	(6,267)	(29,360)	(23,093)	368.48%	▼
Total		(7,964,964)	(1,210,501)	(1,127,797)	82,704	6.83%	1
Funding Balance Adjustment				, , ,	,		
Add back Depreciation		1,226,781	204,424	0	(204,424)	(100.00%)	▼
Adjust (Profit)/Loss on Asset Disposal	6	(21,628)	0	0	0		
Net Operating (Ex. Rates)		441,839	746,852	792,105	45,253	6.06%	
Capital Revenues							
Proceeds from Disposal of Assets	6	209,800	71,000	68,181	(2,819)	(3.97%)	
Self-Supporting Loan Principal		33,377	5,072	5,072	0	0.00%	
Transfer from Reserves	5	548,349	0	0	0	0.00%	
Total		791,526	76,072	73,253	(2,819)	(3.71%)	
Capital Expenses			(0.500)	(5.5.1)	. = =	(	
Land and Buildings	6	(1,152,484)	(2,500)	(2,341)	159	(6.37%)	
Plant and Equipment Furniture and Equipment	6	(441,000)	(84,500) 0	(73,171)	11,329	(13.41%)	<b>A</b>
Furniture and Equipment	6	(126,895)	U	0	0	0.00%	
Infrastructure Assets - Roads & Bridges	6	(854,986)	(10,000)	(8,186)	1,814	(18.14%)	
Infrastructure Assets - Sewerage	6	(24,500)	(10,000)	(8,180)	0	, ,	
Infrastructure Assets - Parks	6	(9,000)	0	0	0		
Repayment of Debentures	7	(107,603)	(21,512)	(21,512)	(0)	0.00%	
Transfer to Reserves	5	(438,324)	(21,312)	(21,312)	0	0.00%	
Total		(3,154,791)	(118,512)	(105,210)	13,302	(11.22%)	
Net Capital		(2,363,265)	(42,440)	(31,957)	10,483	(24.70%)	
Total Net Operating + Capital		(1,921,427)	704,412	760,148	55,736	7.91%	
Pato Povonuo		1 674 54	1 674 544	1 674 347	(467)	(0.040()	
Rate Revenue Opening Funding Surplus(Deficit)		1,674,514	1,674,514	1,674,347	(167)	(0.01%)	
Opening running surplus(Dencit)		246,913	220,213	220,213	0	0.00%	
Closing Funding Surplus(Deficit)	2	0	2,599,139	2,654,708	55,569	2.14%	

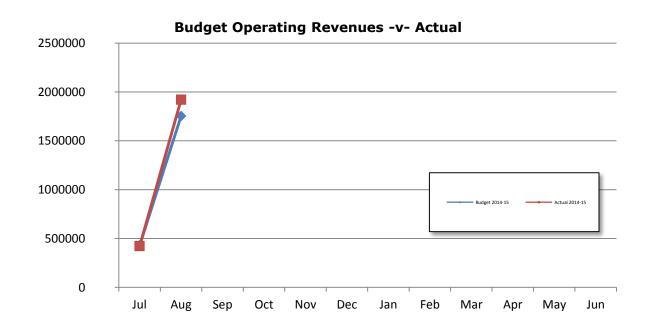
## Shire of Brookton STATEMENT OF FINANCIAL ACTIVITY Program by Nature and Type For the Period Ended 31 August 2014

	NOTE	2014/15 Adopted Budget \$	2014/15 YTD Actual \$	Variance Adopted vs Actual
REVENUES FROM ORDINARY ACTIVITIES		4 074 544	4 074 0 47	400
Rates		1,674,514	1,674,347	166
Operating Grants, Subsidies and Contributions		4,259,571	801,246	3,458,324
Fees and Charges		1,384,102	447,977	936,125
Interest Earnings Other Revenue		178,400	6,115	172,285
Other Revenue		200,984	38,474	162,510
		7,697,570	2,968,159	4,729,411
EXPENSES FROM ORDINARY ACTIVITIES				
Employee Costs		(1,269,906)	(228,347)	(1,041,559)
Materials and Contracts		(5,006,236)	(786,336)	(4,219,899)
Utilities		(150,007)	(19,725)	(130,282)
Depreciation		(1,226,781)	-	(1,226,781)
Interest Expenses	7	(127,055)	6,463	(133,518)
Insurance		(162,738)	(97,749)	(64,988)
Other Expenditure		(13,600)	(75)	(13,525)
		(7,956,322)	(1,125,769)	(6,830,552)
		(258,752)	1,842,390	(2,101,142)
Non-Operating Grants, Subsidies & Contributions		1,148,324	624,063	524,261
Profit on Asset Disposals	6	30,270		30,270
Loss on Asset Disposals	6	(8,642)	-	(8,642)
NET RESULT		911,200	2,466,453	(1,555,253)

Note 1 - Graphical Representation - Source Statement of Financial Activity

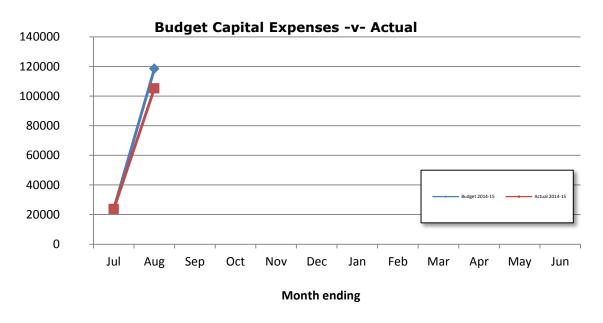


**Comments/Notes - Operating Expenses** 



**Comments/Notes - Operating Revenues** 

Note 1 - Graphical Representation - Source Statement of Financial Activity



**Comments/Notes - Capital Expenses** 

## **Note 2: NET CURRENT FUNDING POSITION**

### **Current Assets**

Cash Unrestricted
Cash Restricted
Receivables
Prepayments & Accruals
Inventories

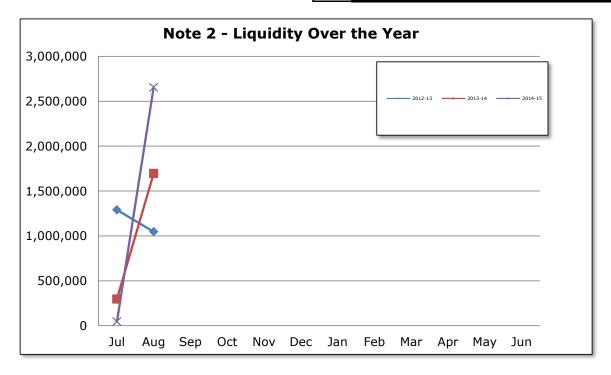
## **Less: Current Liabilities**

Payables and Provisions

Less: Cash Restricted

### **Net Current Funding Position**

	Positive=Surplus (Negative=Deficit)						
		2014-15					
		Same Period	Same Period				
Note	This Period	2013/14	2012/13				
	\$	\$	\$				
	974,301	191,432	1,507,966				
	2,441,892	2,339,020	4,111,038				
	2,538,705	3,129,552	1,296,105				
	0	0	0				
	20,360	19,486	32,544				
	5,975,258	5,679,490	6,947,653				
	(878,658)	(1,645,735)	(1,789,884)				
	(878,658)	(1,645,735)	(1,789,884)				
	(2,441,892)	(2,339,020)	(4,111,038)				
	2,654,709	1,694,735	1,046,731				



**Comments - Net Current Funding Position** 

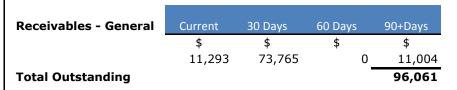
Note 3: BUDGET AMENDMENTS

Amendments to original budget since budget adoption. Surplus/(Deficit)

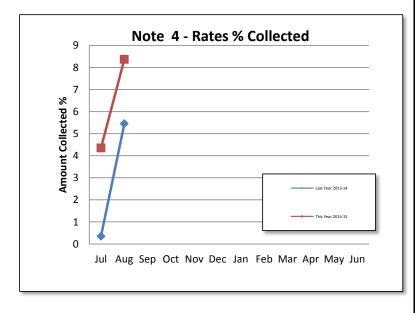
GL Account Code	Description	Council Resolution	Classification	No Change - (Non Cash Items) Adjust.	Increase in Available Cash	Decrease in Available Cash	Amended Budget Running Balance
	Budget Adoption - Closing Surplus	31/07/2014		\$	\$	\$	\$ 246,913 246,913 246,913 246,913 246,913 246,913 246,913 246,913 246,913 246,913 246,913 246,913 246,913
Closing Fu	nding Surplus (Deficit)			0	0	0	246,913

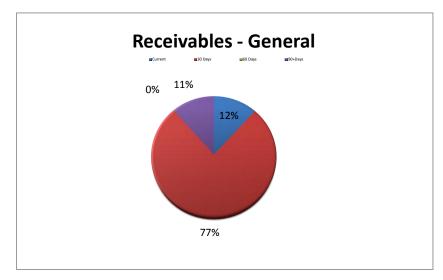
#### **Note 4: RECEIVABLES**

Current	Previous
2014-15	2013-14
\$	\$
41,705	66,021
1,925,127	1,815,601
(107,108)	(157,550)
1,859,725	1,724,071
1,859,725	1,724,071
5.45%	8.37%
	2014-15 \$ 41,705 1,925,127 (107,108) 1,859,725 1,859,725



Amounts shown above include GST (where applicable)





Comments/Notes - Receivables Rates, Sewerage and Rubbish

Comments/Notes - Receivables General

Of the amount owing in 30 days \$65,500 has since been recevied in September.

Note 5: Cash Backed Reserves

	Opening	Budget Interest	Actual Interest	Budget Transfers In		Budget Transfers Out (-	Actual Transfers Out	Budget Closing	Actual YTD Closing
Name	Balance	Earned	Earned	(+)	(+)	)	(-)	Balance	Balance
	\$	\$	\$	\$	\$	\$	\$	\$	\$
Plant and Vehicle Reserve	131,468	4,996	0	110,000	0	0	0	246,464	131,468
Housing Reserve	300,522	11,420	0	0	0	(63,431)	0	248,511	300,522
Furniture and Equipment Reserve	40,352	1,533	0	0	0	(35,000)	0	6,886	40,352
Drainage Reserve	50,511	1,919	0	0	0	(52,430)	0	0	50,511
Municipal Buildings & Facilities									
Reserve	51,589	1,960	0	30,000	0	0	0	83,550	51,589
Townscape and Footpath Reserve	238,830	9,076	0	0	0	0	0	247,905	238,830
Land Development Reserve	118,875	4,517	0	0	0	0	0	123,392	118,875
Sewerage and Drainage Scheme	,	·							,
Reserve	156,791	5,958	0	52,430	0	(14,500)	0	200,679	156,791
Road and Bridge Infrastructure				-					
Reserve	34,438	1,309	0	10,000	0	(5,000)	0	40,747	34,438
Health & Aged Care Reserve	788,595	29,967	0	50,000	0	(196,340)	0	672,222	788,595
Community Bus Reserve	44,331	1,685	0	5,000	0	0	0	51,016	44,331
Bridge Construction Reserve	65,850	2,502	0	0	0	(68,352)	0	0	65,850
Staff Vehicle Reserve	17,241	655	0	0	0	(17,896)	0	(0)	17,241
Sport & Recreation Reserve	9,548	363	0	0	0	0	0	9,911	9,548
Rehabilitation & Refuse Reserve	28,482	1,082	0	5,000	0	0	0	34,565	28,482
Unspent Grants & Contributions	0	0	0	0	0	0	0	0	0
Saddleback Building Reserve Saddleback Vehicle & Equipment	66,614	2,531	0	4,750	0	(25,900)	0	47,996	66,614
Reserve	4,576	174	0	0	0	(4,750)	0	(0)	4,576
Caravan Park Reserve	54,805	2,083	0	68,352	0	0	0		
Brookton Heritage/Museum Reserve	35,861	1,363	0	2,500	0	0	0	39,724	35,861
Kweda Hall Reserve	16,477	626	ő	2,500	Ö	0	0	•	
Aldersyde Hall Reserve	16,477	626	o l	2,500	0	0	0	19,603	
Railway Station Reserve	16,477	626	o l	2,500	0	(12,000)	0	7,603	
Madison Square Units Reserve	16,254	618	ő	_,,,,,	0	(==,500)	0	16,872	
Cemetery Reserve	89,147	3,388	o l	0	0	(42,750)	0	49,784	
Water Harvesting Reserve	47,781	1,816	n n	0	0	(10,000)	0		
	2,441,892	92,792	0	345,532	0	(548,349)	0	2,331,867	2,441,892

## Note 6: CAPITAL DISPOSALS AND ACQUISITIONS

	udgeted Prof Asset Disposa			Actual P	rofit(Loss) of	Asset Disposal
Net Book Value	Proceeds	Profit (Loss)	Disposals	Net Book Value	Proceeds	Profit (Loss)
\$	\$	\$		\$	\$	\$
40,771	47,000	6,229	CEO Vehicle			0
30,231	24,000	(6,231)	DCEO Vehicle			0
24,411	22,000	(2,411)	Shire Planner Vehicle			0
34,403	40,000	5,597	Tandem Truck			0
22,618	25,000	2,382	Works Supervisors Ute			0
4,292	10,000	5,708	Single Cab Utility			0
4,292	10,000	5,708	Single Cab Utility			0
19,154	23,000	3,846	Dual Cab Utility			0
8,000	8,800	800	Cherry Picker			0
188,172	209,800	21,628	Totals	0	0	0

**Comments - Capital Disposal** 

Summary	Adopted Budget				
Acquisitions	Budget	Actual	Variance		
	\$	\$	\$		
Property, Plant & Equipment					
Land and Buildings	1,152,484	2,341	1,150,143		
Plant & Equipment	441,000	73,171	367,829		
Furniture & Equipment	126,895	0	126,895		
Infrastructure					
Roadworks & Bridge Works	854,986	8,186	846,799		
Parks & Gardens	9,000	0	9,000		
Sewerage & Drainage	24,500	0	24,500		
Totals	2,608,865	83,698	2,525,167		

**Comments - Capital Acquisitions** 

## **Note 7: INFORMATION ON BORROWINGS**

				Principal 1-Jul-14	New Loans		cipal ments		ncipal tanding	Inte Repay	rest ments
				\$	\$	Actual	Budget	Actual	Budget	Actual	Budget
Particulars	<b>Due Date</b>	Term (	yrs) Rate (%)			\$	\$	\$	\$	\$	\$
Self Supporting Loans			-								
*Loan 78 Senior Citizen's Homes	17/06/2024	15	6.74	153,611	-	0	11,196	153,611	142,415	- 398	10,285
*Loan 79 Multifunctional Family Centre	1/08/2020	15	5.82	53,939	-	3,473	7,047	50,466	46,892	1,599	3,097
*Loan 82 Country Club	15/11/2027	20	6.95	324,275	-	0	15,133	324,275	309,142	- 4,091	22,529
Governance											
Loan 75 Office Office Renovations	3/08/2026	25	6.46	68,037	-	1,810	3,679	66,226	64,357	420	4,392
Education & Welfare											
Loan 80 Kalkarni Residency	1/02/2026	25	5.63	109,184	-	3,246	6,583	105,938	102,601	595	6,146
Housing											
Loan 80 Staff Housing	1/02/2026	25	5.63	180,154	-	5,355	10,862	174,798	169,292	981	10,142
Community Amenities											
Loan 80 Sewerage	1/02/2026	25	5.63	76,429	-	2,272	4,608	74,157	71,821	416	4,303
Transport											
Loan 80 Grader	1/02/2026	25	5.63	180,154	-	5,355	10,862	174,798	169,292	981	10,142
Recreation and Culture											
Loan 81 Sport & Recreation	1/11/2027	20	6.95	806,383	-	0	37,633	806,383	768,751	- 6,968	56,020
				1,952,165	0	21,512	107,602	1,930,653	1,844,563	-6,463	127,055

<sup>(\*)</sup> Self supporting loan financed by payments from third parties. All other loan repayments were financed by general purpose revenue.

## **Note 8: CASH AND INVESTMENTS**

(a)	Cash Deposits  Municipal Cash at Bank - Operating Account Municipal Cash at Bank - Cash Management Account Trust Cash at Bank
(b)	Term Deposits Reserves

Les McMullen Trust

Bendigo Bank Shares

Investments

	Interest	Unrestricted	Restricted	Trust	Investments	Total	Institution	Maturity
	Rate	\$	\$	\$	\$	Amount \$		Date
	1.50%	257,855				257,855	Bendigo	
nt	0.50-4.0%	716,776				716,776	_	
	1.50%			37,029		37,029	Bendigo	
	3.80% 4.00%		2,441,892	7,745		2,441,892 7,745	_	02/10/2014 26/06/2015
					5,000	5,000		
		974,631	2,441,892	44,773	5,000	3,466,296		·

Comments/Notes - Investments

Total

(c)

#### **Note 9: MAJOR VARIANCES**

#### Comments/Reason for Variance

## **OPERATING REVENUE (EXCLUDING RATES)**

#### Governance

Within variance threshold of \$10,000 or 10%

#### **General Purpose Funding**

Grants Commission (FAGS) allocation received earlier than expected.

## Law, Order and Public Safety

Within variance threshold of \$10,000 or 10%

#### Health

Within variance threshold of \$10,000 or 10%

#### **Education and Welfare**

The variance here reflects a reduction in subdisies received at this early stage in the year.

#### Housing

Within variance threshold of \$10,000 or 10%

#### **Community Amenities**

Within variance threshold of \$10,000 or 10%

#### **Recreation and Culture**

Within variance threshold of \$10,000 or 10%

#### Transport

Within variance threshold of \$10,000 or 10% contributions to haulage route roads.

#### **Economic Services**

Within variance threshold of \$10,000 or 10%

#### **Other Property and Services**

The variance here reflects a reduction in estimated private works income received at this early stage in the year.

#### **OPERATING EXPENSES**

#### Governance

Within variance threshold of \$10,000 or 10%

**General Purpose Funding**Within variance threshold of \$10,000 or 10%

#### Law, Order and Public Safety

Due to year end adjustments some monthly allocations are still to be completed. This is resulting in provisional variance.

#### Health

Within variance threshold of \$10,000 or 10%

#### **Education and Welfare**

Due to year end adjustments some monthly allocations are still to be completed. This is resulting in provisional variance.

#### Housing

Due to year end adjustments some monthly allocations are still to be completed.

This is resulting in provisional variance.

**Community Amenities**Within variance threshold of \$10,000 or 10%

## **Recreation and Culture**

Within variance threshold of \$10,000 or 10% Transport

Due to year end adjustments some monthly allocations are still to be completed.

This is resulting in provisional variance.

## **Economic Services**

Within variance threshold of \$10,000 or 10%

#### **Other Property and Services**

Due to year end adjustments some monthly allocations are still to be completed.

This is resulting in provisional variance.

### **CAPITAL REVENUE**

## **Proceeds from Disposal of Assets**

Within variance threshold of \$10,000 or 10%

### Self-Supporting Loan Principal

Within variance threshold of \$10,000 or 10% Transfer from Reserves

Within variance threshold of \$10,000 or 10%

#### **CAPITAL EXPENSES**

## Land and Buildings

Within variance threshold of \$10,000 or 10%

## **Plant and Equipment**

The acquistion of new vehicles for the executive staff has been achieved for less than the adopted budget

## **Furniture and Equipment**

Within variance threshold of \$10,000 or 10%

## Infrastructure Assets - Roads & Bridges

Within variance threshold of \$10,000 or 10% Infrastructure Assets - Sewerage

## Within variance threshold of \$10,000 or 10%

Repayment of Debentures Within variance threshold of \$10,000 or 10%

### Transfer to Reserves

Within variance threshold of \$10,000 or 10%

#### OTHER ITEMS

## Rate Revenue

Within variance threshold of \$10,000 or 10%

## Opening Funding Surplus(Deficit)

Within variance threshold of \$10,000 or 10%

#### Closing Funding Surplus (Deficit)

Within variance threshold of \$10,000 or 10%

## **Note 10: TRUST FUND**

Funds held at balance date over which the Shire has no control and which are not included in this statement are as follows:

Description	Opening Balance For the Period 1 July 2014	Amount Received	Amount Paid	Closing Balance For the Period Ended 31 August 2014
	\$	\$	\$	\$
Housing Bonds	1,200	1,100	0	2,300
Other Bonds	4,790	1,070	(220)	5,640
Election Nomination Bonds	0	0	0	0
Rates Incentive Prize	200	0	0	200
Staff AFL Tipping	0	0	0	0
Les McMullen Sporting Grants	7,745	0	0	7,745
Gnulla Child Care Facility	3,073	0	0	3,073
Wildflower Show Funds	1,240	0	0	1,240
Kalkarni Resident's Accounts	5,411	0	0	5,411
Public Open Space Contributions	13,820	0	0	13,820
Developer Road Contributions	4,915	0	0	4,915
Unclaimed Money	310	120	0	430
Development Bonds	0	0	0	0
	42,703	2,290	(220)	44,773

## Shire of Brookton STATEMENT OF FINANCIAL ACTIVITY Kalkarni Aged Care Facility For the Period Ended 31 August 2014

Note	44.	Kalkarni	A d	C	Engility.
MOLE		Naikaiiii	Aueu	care	racility

	Note	Adopted Annual Budget	YTD Budget (a)	YTD Actual (b)	Var. \$ (b)-(a) 9	Var. % (b)-(a)/(b) 9	Var.
Operating Revenue	Hote	\$	\$	\$	\$	%	
Fees & Charges		717,349	119,558	119,558	(0)	(0.00%)	
Grants & Subsidies		3,238,112	539,685	504,261	(35,424)	(6.56%)	▼
Reimbursements & Donations		250	42	0	(42)	(100.00%)	
Other Income		3,333	556	0	(556)	(100.00%)	
Total Revenue		3,959,044	659,841	623,820	(36,021)	(5.46%)	
						Ì	1
Operating Expenses							
Building Maintenance		0	0	(262)	(262)	0.00%	
Interest Expenses		(6,146)	(1,024)	(595)	430	(41.93%)	
Insurance Expenses		(17,000)	(2,833)	(8,176)	(5,342)	188.56%	
Building Maintenance		(34,836)	(5,806)	(409)	5,397	(92.95%)	
Loss on Sale of Asset		0	0	0	0	0.00%	
Depreciation		(174,073)	(29,012)	0	29,012	(100.00%)	<b>A</b>
ABC Administration Expenses		(19,589)	(3,265)	(3,139)	126	(3.86%)	<b>A</b>
Contract Expenses		(3,775,218)	(629,203)	(598,524)	30,679	(4.88%)	<b>A</b>
Total		(4,026,862)	(671,144)	(611,104)	60,040	8.95%	1
Operating Surplus (Deficit)		(67,818)	(11,303)	12,716	24,019	213%	ļ
Exluding Non Cash Adjustments							
Add back Depreciation		174,073	29,012	0	(29,012)	(100.00%)	
Adjust (Profit)/Loss on Asset Disposal		0	0	0	0	0.00%	
- , , ,							
Net Operating Surplus (Deficit)		106,255	17,709	12,716	(4,993)	(28.19%)	
Capital Revenues							
KBC Capital Income		161,331	26,889	27,444	556	2.07%	
Transfer from Reserves	5	196,340	0	0	0	0.00%	
Total		357,671	26,889	27,444	556	0	
Capital Expenses							
Land and Buildings	6	(41,150)	0	(284)	(284)	0.00%	
Plant and Equipment	6	0	0	0	0	0.00%	
Furniture and Equipment	6	(86,695)	0	0	0	0.00%	
Repayment of Debentures	7	(6,583)	(3,246)	(3,246)	0	0.00%	
Transfer to Reserves	5	(79,967)	0	0	0	0.00%	
Total		(214,394)	(3,246)	(3,530)	(284)	8.75%	
Net Capital		143,277	23,643	23,914	272	1.15%	
Closing Funding Surplus(Deficit)		249,532	41,352	36,630	(4,721)	(0)	

## 12.09.14.03 COMMUNITY DONATION - BROOKTON MENS SHED

FILE REFERENCE: ADM 0059

AUTHORS NAME Deanne Sweeney
AND POSITION: Senior Finance Officer

NAME OF APPLICANT/ Brookton Men's Shed

**RESPONDENT:** 

**DATE REPORT WRITTEN:** 26 August 2014

**DISCLOSURE OF INTEREST:** The author has no financial interest in

this matter.

**PREVIOUS MEETING REFERENCE:** There is no previous meeting

reference.

## SUMMARY:

This report recommends that Council approve a financial donation to the Brookton Men's Shed (Assessment 757) equivalent to the amount of the annual Rubbish Charge raised on A757 for 2014/15.

## **Background:**

Delegation 55 states;

"Council delegates its authority and power to the Chief Executive Officer to determine requests for financial assistance from community organisations and events by way of cash donations."

## **Details:**

The conditions supporting this type of donation are:

Donations up to the value of \$200 can be made available where a not-for-profit group or individual can demonstrate significant direct benefit to the community.

The total of any cash donations made under this delegated authority in any one year shall not exceed the amount provided for that purpose in Council's Budget without formal Council approval.

## **Statutory and Legal Considerations:**

There are no statutory implications.

## **Policy Considerations:**

The only policy considerations are those listed above.

## Consultation:

There was no requirement for consultation.

## **Financial Implications:**

A budget provision has been made for donations of this nature.

## Strategic Community Plan (2013 – 2023):

There are no specific implications relevant to this report.

## Corporate Business Plan (2014 – 2018):

There are no specific implications relevant to this report.

## Officer's Comment:

Four previous donations have been made, on written requests. Two donations have been made under Delegation 55 as they have both been under the \$200 limit and the amount has been provided for in the relevant budget. The third & forth was donated under Council Resolution 12.09.12.07 & 12.10.13.02. The annual rubbish charge for 2014/15 is \$252.00. This exceeds the delegation limit and therefore requires council formal approval.

## **Voting Requirements:**

Simple Majority Required.

## **Recommendation:**

That Council approve a donation of \$252.00, in lieu of their annual rubbish charge, to the Brookton Men's Shed for the 2014/15 financial year.

Council Resolution 12.09.14.03

Moved Cr Eva Seconded Cr Allington

That Council approve a donation of \$252.00, in lieu of their annual rubbish charge, to the Brookton Men's Shed for the 2014/15 financial year.

**CARRIED6-0** 

## 12.09.14.04 SCHEDULE OF FEES AND CHARGES 2014/15

FILE REFERENCE: ADM 0149

**AUTHORS NAME**AND POSITION:
Deanne Sweeney
Senior Finance Officer

NAME OF APPLICANT/

**RESPONDENT:** 

Not Applicable

**DATE REPORT WRITTEN:** 5 September 2014

**DISCLOSURE OF INTEREST:** The author has no financial interest in

this matter.

PREVIOUS MEETING REFERENCE: There is no previous meeting

reference.

## SUMMARY:

This report recommends that council adopt the proposed amendment to include a flat hourly rate for the entire WB Eva Pavilion for Community Groups in the schedule of fees and charges for the 2014/15 year.

## **Background:**

In accordance with Section 6.16 of the *Local Government Act 1995*, a Local Government may impose and recover a fee or charge for any goods or service it provides or proposes to provide. Fees and charges are to be imposed (generally) when adopting the budget and must be resolved by an absolute majority.

In determining the amount of a fee or charge for a service or goods a local government is required to take into account the following factors (s 6.17) –

- (a) The cost to the local government of providing the service or goods;
- (b) The importance of the service or goods to the community; and
- (c) The price at which the service or goods could be provided by an alternative provider.

Fees and charges can be imposed or amended during the year but only by an absolute majority decision of council.

### Detail:

An amended schedule of proposed fees and charges for 2014/15 has been provided to include a flat hourly rate for the WB Eva Pavilion for the entire facility for community groups only.

 It has been recognised that a flat hourly rate for the entire WB Eva Pavilion is required for community groups, such as the Brookton Family Playgroup. This will allow community groups to continue their hire of the facility.

## **Statutory and Legal Considerations:**

Section 6.16 of the *Local Government Act 1995* enables a local government to impose and recover a fee or charge for any goods or service it provides or proposes to provide.

Section 6.19 of the *Local Government Act 1995* requires public notice if fees and charges are amended or adopted after the budget has been adopted.

## **Policy Considerations:**

There are no Policy Implications relative to this issue.

## Consultation:

The schedule of fees and charges has been reviewed by staff with a view to ensuring that the structure and make-up of the amended fee and charge is reasonable and practical.

## **Financial Implications:**

There is no significant financial impact.

## Strategic Community Plan (2013 – 2023)

There are no references that relate to this report.

## **Corporate Business Plan (2013-2017)**

There are no references that relate to this report.

## Officer's Comment:

The current fees and charges for community groups for the use of the WB Eva Pavilion are;

Description	Current Fees and Charges	Proposed Fees and Charges
Entire Facility – Flat Daily Rate	\$55	\$55
Entire Facility – Flat hourly rate	Not Included	\$10

There is no change purposed for any of the other fees.

## **Voting Requirements:**

Absolute majority.

## Officer's Recommendation:

That Council:

1. adopt and incorporate the proposed amended schedule of fees and charges as presented to include a flat hourly rate of \$10 per hour for the hire of the Entire Facility of the WB Eva Pavilion for community groups only.

## Council Resolution 12.09.14.04 Moved Cr Walker Seconded Cr Mills

## **That Council:**

1. adopt and incorporate the proposed amended schedule of fees and charges as presented to include a flat hourly rate of \$10 per hour for the hire of the Entire Facility of the WB Eva Pavilion for community groups only.

**CARRIED BY ABSOLUTE MAJORITY 6-0** 

## 14.09.14.0 ELECTED MEMBERS MOTIONS OF WHICH PREVIOUS NOTICE HAS BEEN GIVEN

## 15.09.14.0 NEW BUSINESS OF AN URGENT NATURE INTRODUCED BY DECISION OF THE MEETING – ELECTED MEMBERS, OFFICERS

## 16.09.14.0 CONFIDENTIAL REPORT

Council Resolution 16.09.14.01 Moved Cr Crute Seconded Cr Mills

That the meeting be closed to the public to consider Confidential Item 16.09.14.01.

CARRIED 6-0

## 16.09.14.01 TENDER 01\_ 1415 - CONTRACT MANAGEMENT BROOKTON AQUATIC CENTRE

## **Council Resolution**

16.09.14.02

**Moved Cr Crute Seconded Cr Allington** 

## **That Council:**

- 1. Accept Tender 01\_1415 from Contract Aquatic Services for the contract management of the Brookton Aquatic Centre for a three year period.
- 2. Delegate authority to the Chief Executive Officer to make the appropriate contractual arrangements.

CARRIED6-0

Council Resolution 16.09.14.03 Moved Cr Walker Seconded Cr Eva

That the meeting be re-opened to the public.

**CARRIED6-0** 

## 17.09.14.0 **NEXT MEETING**

The next Ordinary meeting of Council will be on Thursday 16 October 2014 at 12.30 pm.

## 18.09.14.0 CLOSURE

There being no further business the Presiding Member closed the meeting at 12.45pm.